

TABLE OF CONTENTS

Introduction Project Overview	3
Organizations Consulted	4
Data	6
National Data New Orleans Data	
Maps Locations of Schools and Clinics Age Served in Schools and Clinics Language Used in Schools and Clinics Where Are Students During the Day? Where Are Students at Night and During Weekends? Neighborhood Income Level and Behavioral Health Resources	10
Analysis What Do the Maps Say What Don't the Maps Say The Process of Getting Referred	26
Case Studies The New Orleans Charter Science and Mathematics High School The NET Charter High School	30
Conclusions and Recommendations	34

INTRODUCTION

Overview

The Albert Jr. And Tina Small City Center, working in conjunction with the Recovery School District, conducted an investigation that presents the relationship between behavioral health facilities and schools in New Orleans. The study used geographic information systems (GIS) to examine spatial relationships between the two decentralized systems, and qualitative data in the form of interviews to develop an understanding of the panorama of issues related to connecting behavioral health services with school aged children.

The all-charter school system in New Orleans results in a unique environment where families can choose where to go to school (dependent upon the results of a unified application process). In this system, the distance between home and school adds complexity when connecting students to services that meet their needs.

Initial Assumptions

The study began with the assumption that behavioral health needs were not being met to their full extent in New Orleans schools, and that it could be useful to investigate the spatial and structural relationships between schools and behavioral health resources.

The first part of the investigation mapped these relationships, aggregating data and meeting with school and health administrators to find out what and where the resources were.

The second part involved a more thorough investigation of the experiences that various participants in the system have had when trying to use health resources, including what works and what is unsuccessful.

Initial Findings

After the initial phase, the team developed a few themes which were used to structure further investigations:

- The supply of some behavioral health resources exists, but may be underutilized.
- There is a lack of communication between behavioral health providers and institutions such as schools.
- The users of these services do not have access to (or do not use the existing) information needed to navigate the system.
- Geographically, there seems to be a concentration of clinics in Uptown, Garden District and Mid-City. This correlates with where the majority of kids go to school with the exception of Algiers. There also seem to be a lack of clinics in New Orleans East, the 9th Ward, and Gentilly, where many children live.

ORGANIZATIONS CONSULTED

School NETCHARTER RECOVERY HIGH SCHOOL School District Excellence.Equity.Community. Communities In Schools Greater New Orleans arts **GR**W COUNCIL DAT NEW ORLEANS Individual Institutional **HealthNet** Louisiana Public Health Institute MHSD METROPOLITAN HUMAN SERVICES DISTRICT

Behavioral Health

Further Investigation:

Through speaking with a variety of people including school administrators, counselors, parents, and youth group leaders, a degree of subtlety was introduced to the way the problem was defined. New issues that emerged were:


- People referring students to behavioral health clinics were skeptical of the quality of care provided by clinics.
- This mistrust results in a handful of trusted clinics being overbooked while others with a less established reputation being underused.
- There is a lack of qualified, degree bearing, clinical practitioners in the city to support youth requiring these services.
- Sometimes this leads to minimal interaction between psychiatrists, psychologists, or clinical social workers and kids. Visits can be as short as fifteen minutes.
- The lack of regulation regarding certifications needed to work in a clinic leads well-intentioned but under-qualified people serving in these roles.

Using this new qualitative data, our focus necessarily broadened from the initial scope, with its geographic priority, to a greater overview of the problems within the system, of which geography became a single issue in a multitude of factors that prevent kids from receiving proper care.

NATIONAL DATA

Overview of Children Mental Health Disorders

Mental Health Disorders are common for children and youth in the U.S.



1 IN 5

young people in the U.S. have had a diagnosable psychiatric disorder



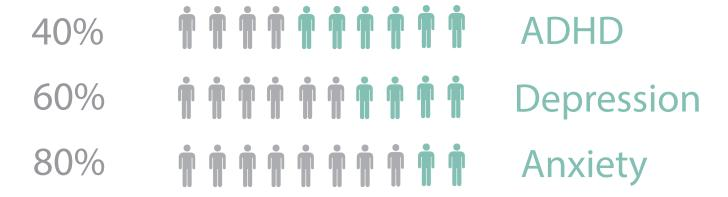
50% of mental health disorders begin before age 14

75% of mental health disorders begin before age 24



The Gap between Need and Care

40% of kids with diagnosable ADHD are not getting treatment; 60% of kids with diagnosable depression are not getting treatment; 80% of kids with diagnosable anxiety disorder are not getting treatment.



The shortage of mental health professionals is one of the leading factors that cause the gap between need and care.

12600



8300



4300

estimated number of practising child psychiatrists needed approximate number of practising child psychiatrists

gap between existing and needed child psychiatrists

Median Age of Onsets

Anxiety Disorder, ADHD and Mood Disorders are among the most common mental health disorders for children.



Age 6

median age of onset for Anxiety Disorder



Age 11

median age of onset for ADHD and Behavioral Disorders

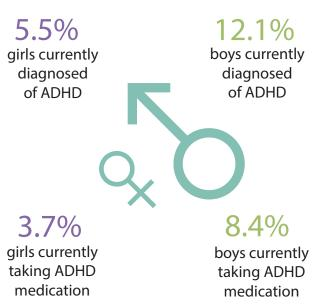


Age 13 median age

of onset for Mood Disorders

ADHD and Gender

Boys are twice as likely to be diagnosed of ADHD as girls between age 4 and 17.



Mental Health at School

Mental Health Disorders are closely associated with lower academic performances, suspensions and expulsions and higher dropout rate at school.

5%

Being at risk for mental health problems in first grade leads to a 5% drop in academic performances in 2 years.

Dropout rate due to learning, attention or emotional problems for school age children are as high as 40% among those enrolled in special education program.

40%

77,000

More than 77,000 children in special education receive suspensions or expulsions for 10 cumulative days in a year.

Young people with access to mental health services in school-based health center are 10 times more likely to seek care for mental health or substance abuse.

10 x

Mental Illness in Youth in the Juvenile Justice System

High-school dropouts are 63 times more likely to be jailed than four-year college graduates.



of youth in the juvenile justice settings meet criteria for a psychiatric diagnosis.

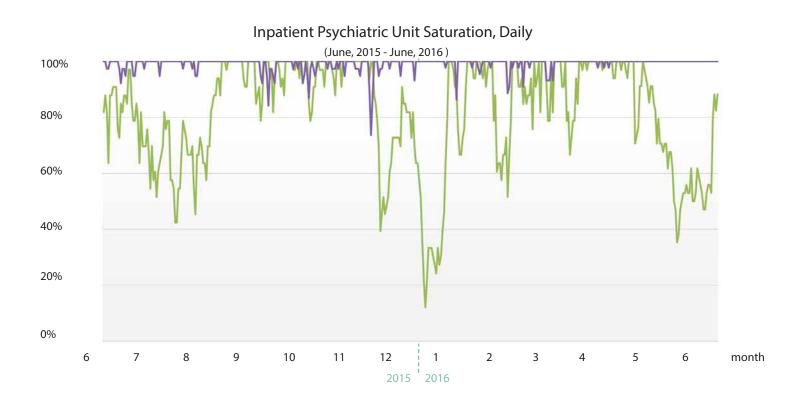


of state prison inmates have not completed high school

NEW ORLEANS DATA

Inpatient Psychiatric Saturation

The chart below shows the percentage of inpatient beds in psychiatric unit at Children's Hospital and University Medical Center. These two hospitals receive the majority of New Orleans children and adults with mental health crises in their respective Emergency Departments.





Children's Hospital averaged 58% saturation of its 33 inpatient psychiatric bed between March, 2015 and March, 2016.

Children's Hospital - Calhoun Campus



University Medical Center

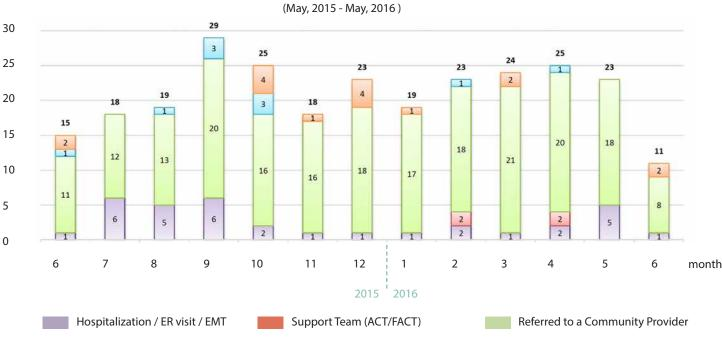
University Medical Center averaged 100% saturation since UMC increased its psychiatric bed count from 38 to 44 beds in December 2015 and to 45 beds in January 2016.

Demand and Crisis Intervention by Month

The chart below shows the number of children served by the Metropolitan Crisis Response Team from February 2015 to February 2016 and how the team served those children:

- Hospitalization/ER visit/EMT: the number of children transported to the hospital as a result of their behavioral health crisis.
- Support Team (MHR): the number of children who receive more intensive services or are referred to intensive services such as an MHR.
- Outpatient Connect: the child is connected to an existing outpatient provider.
- Refused/Unable to Contact: the Team is not able to follow up on the original crisis call.
- MHSD Clinic: the child is provided with an appointment at MHSD.

Metropolitan Crisis Response Team – Child Disposition Total



Unable to Contact/Refused Services

Youth Exposure to Violence

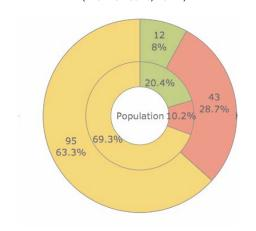
MHSD Clinic

New Orleans' homicide rate is a key concern to the mental health of youth and children. The pie chart shows that young adults are particularly vulnerable to violence.

The inner circle represents the general population while the outer circle represents the proportion of homicide victims.



Share of Homicide Victims Compared to Share of Population (New Orleans, 2014)

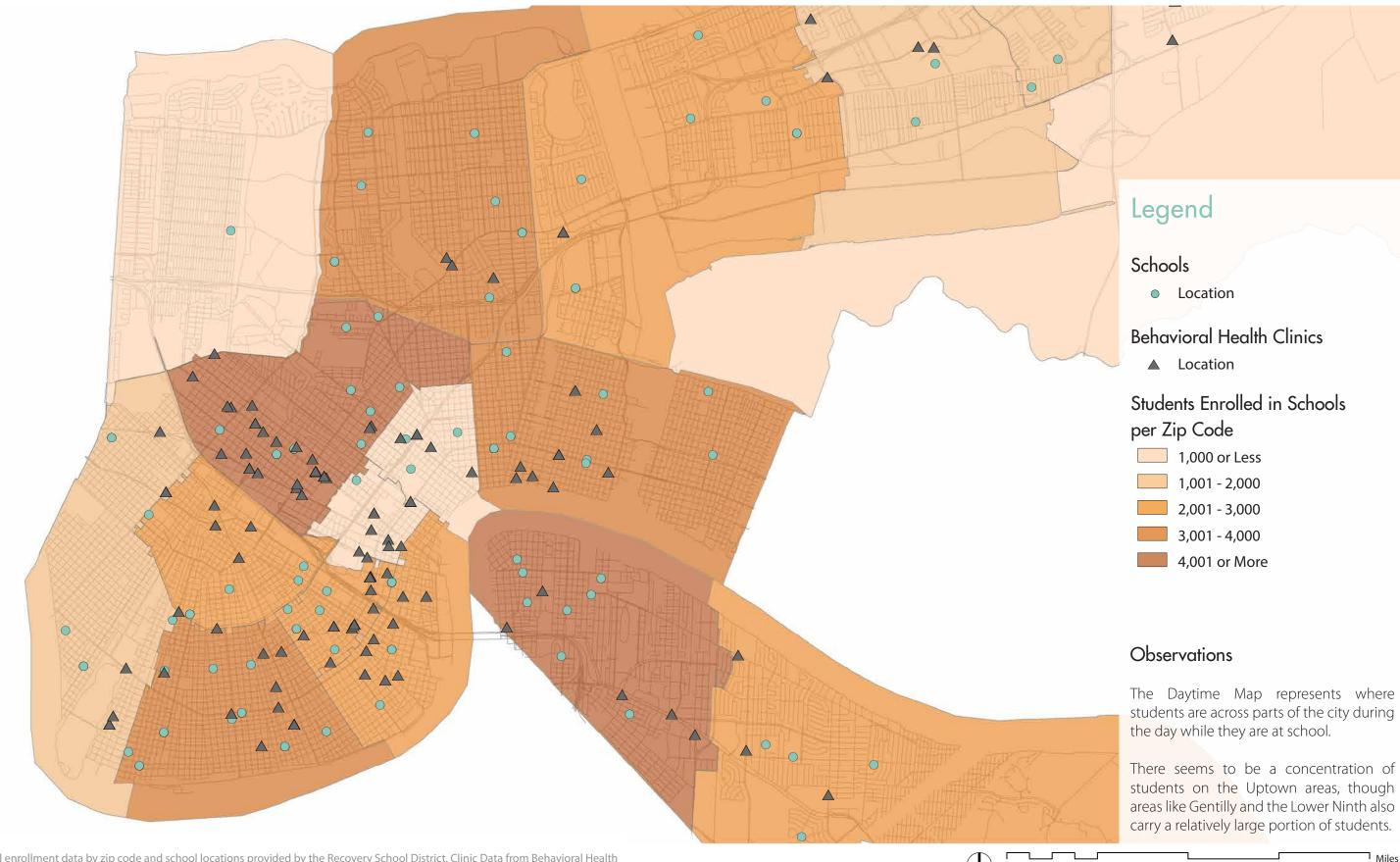


Source: New Orleans Mental Health Dashboard, June, 2016 by New Orleans Health Department. Data current through 3/31/2016

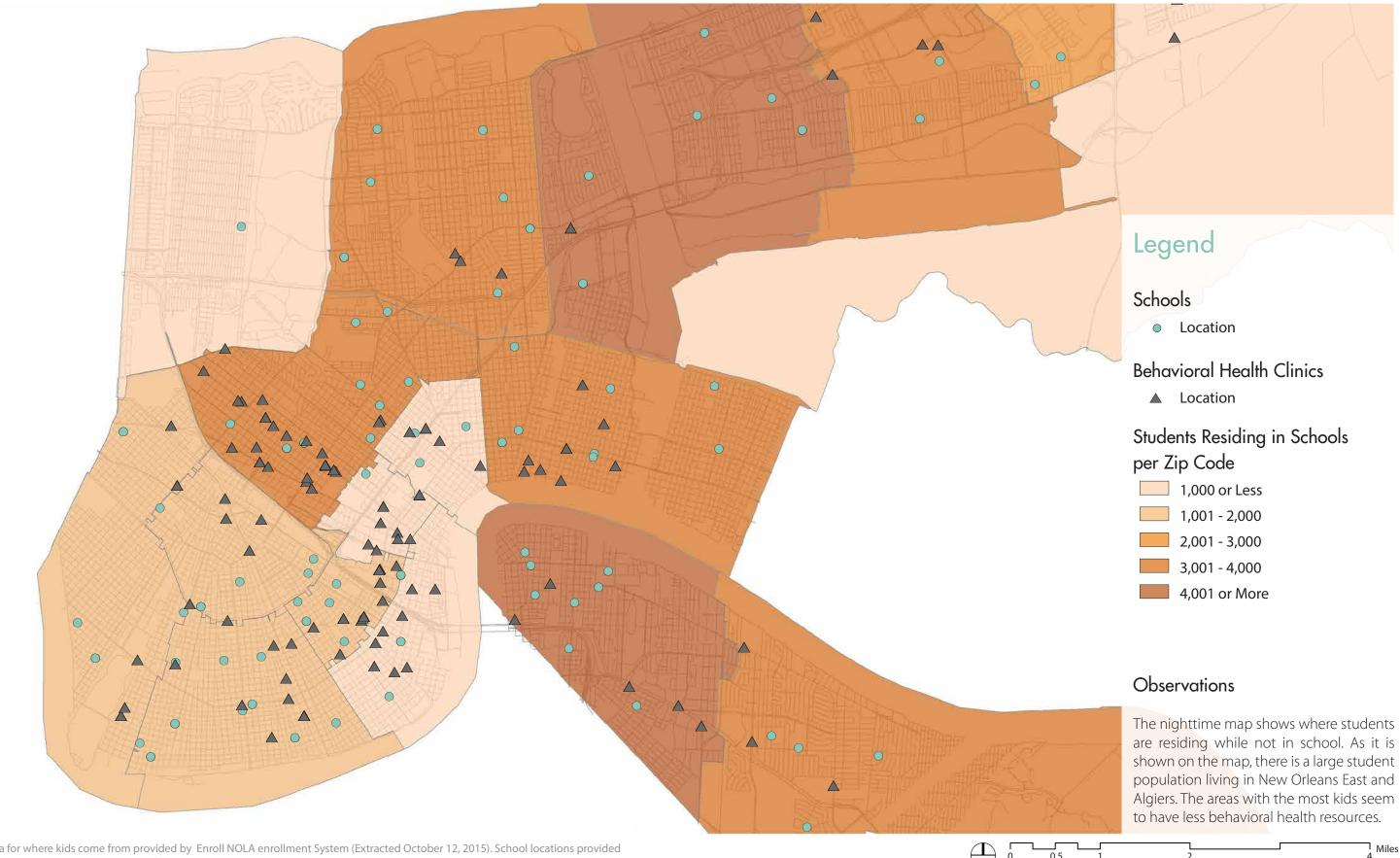
MAP | clinics and schools according to jurisdiction



MAP | where students are during the day



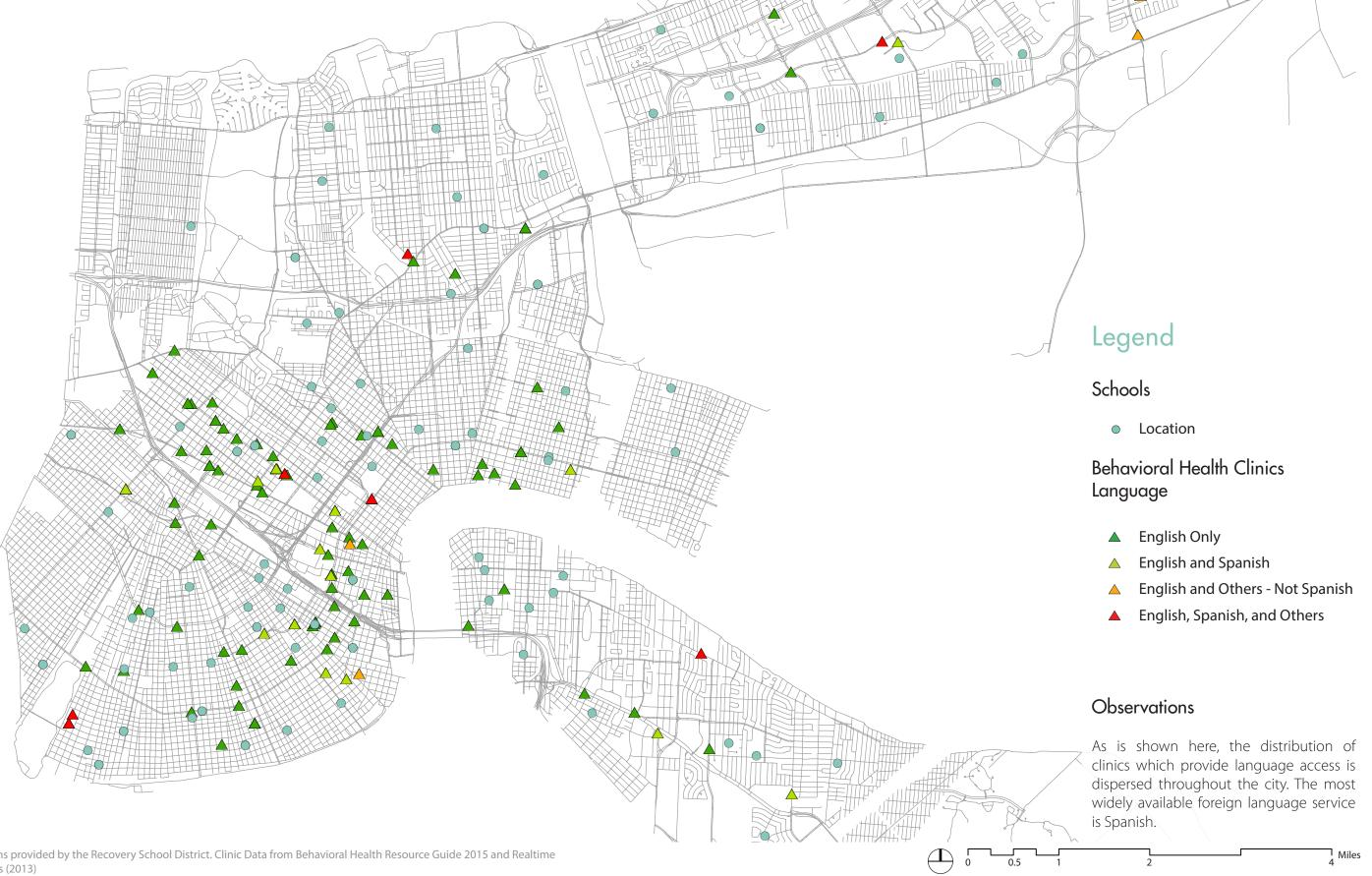
MAP | where students are at night & during the weekends



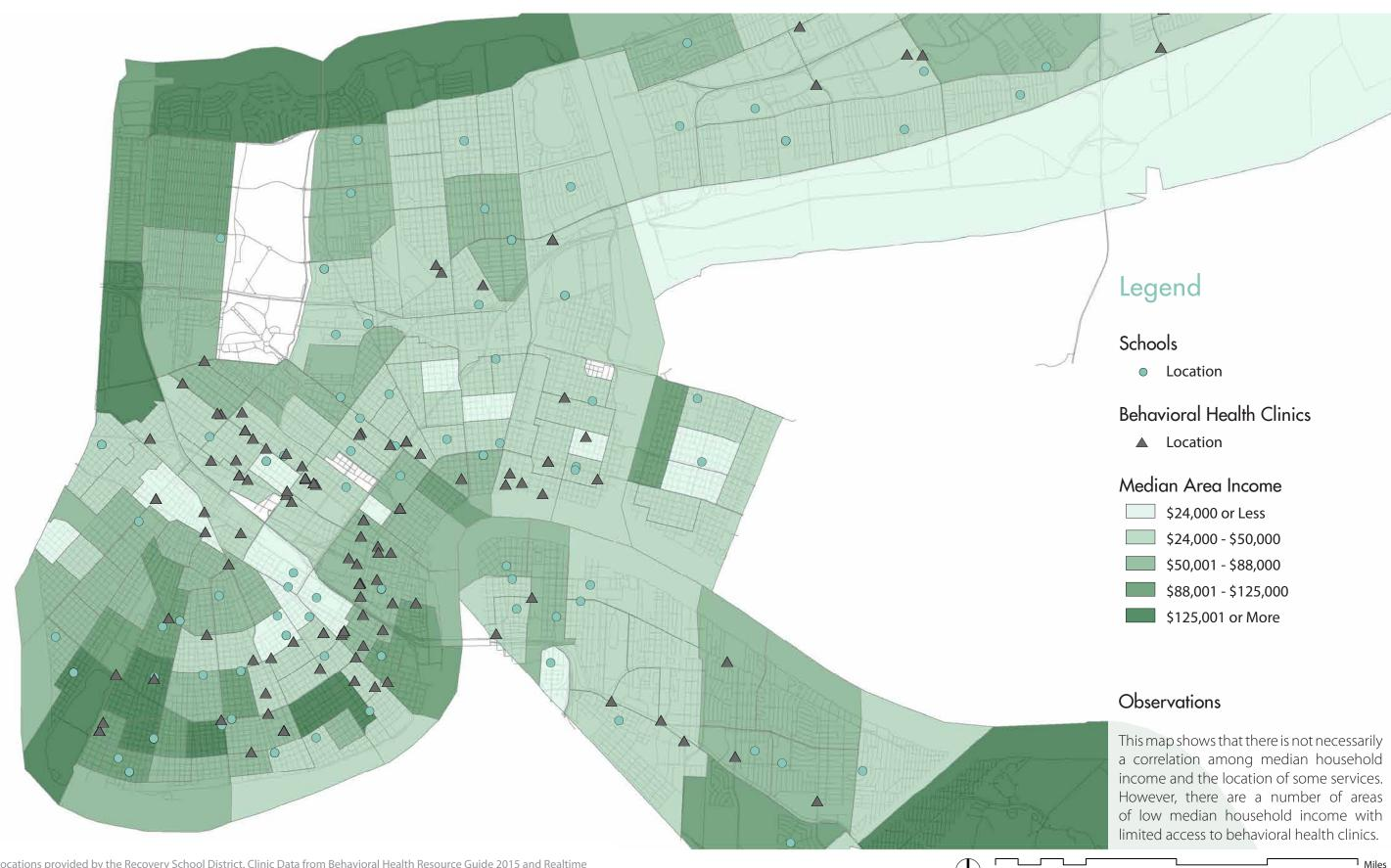
MAP | clinics and schools according to grades and enrollment



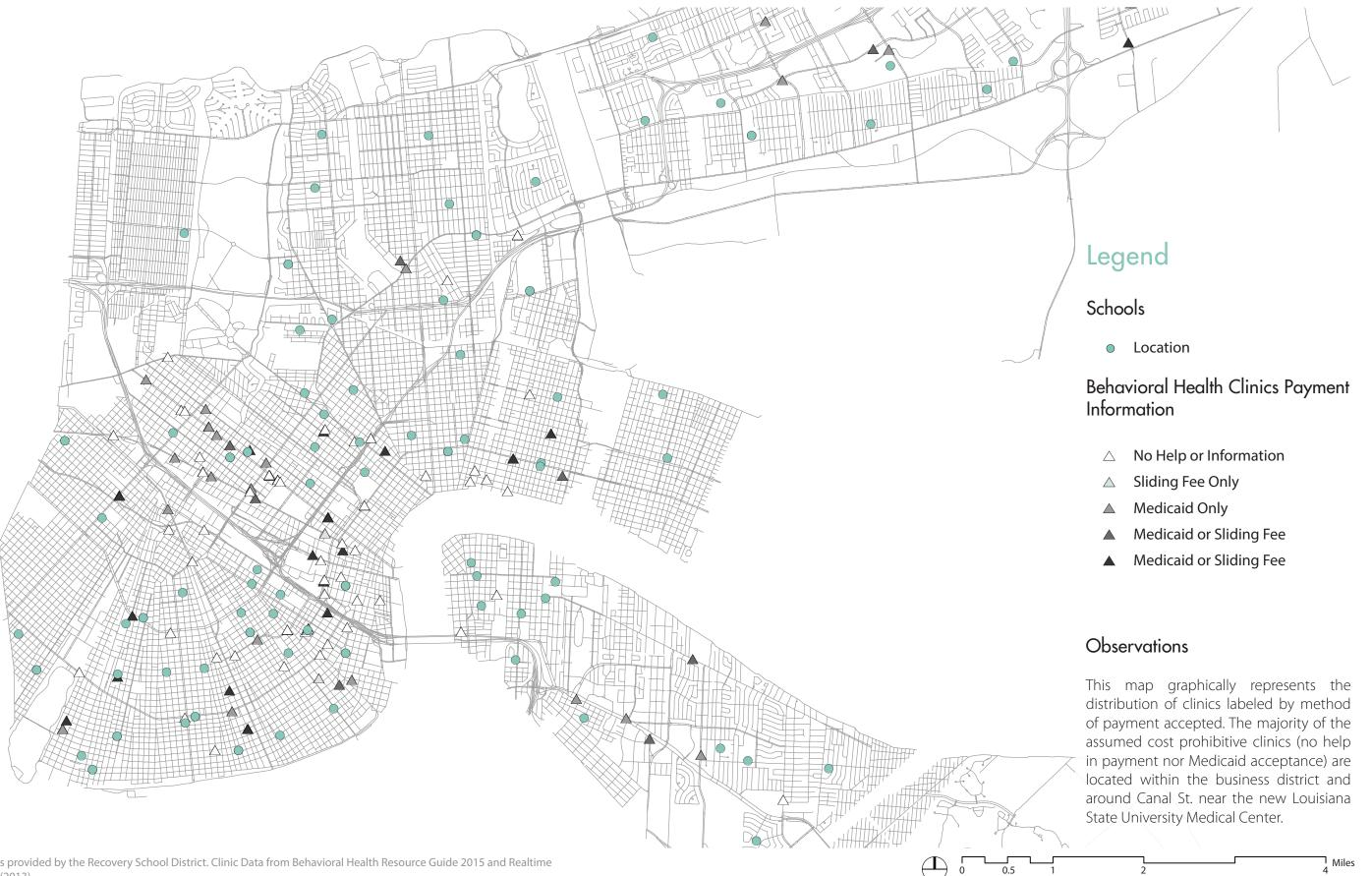
MAP | schools and clinics according to languages spoken



MAP | neighborhood median household income



MAP | schools and clinics according to payment accepted



MAP | public transportation routes & locations of clinics and schools



ANALYSIS

What the Maps Say

The data from these maps represents a snapshot of the current state of access to behavioral health resources. The data is limited, and is a combination of information from a behavioral health resource guide compiled and released by the city of New Orleans and Realtime Resources for kids. As such the maps are limited in scope and aim to set a stage for further investigation of this issue.

Some larger questions that guided this investigation are as follows:

- How does the spatial relationship between where students live and where they go to school affect access to behavioral health resources?
- How does the spatial relationship between the location of schools and behavioral health resources affect students in need of these resources?

The maps seem to confirm an initial hypothesis that the location of households is not explicitly correlated to the location of schools. Students are traveling to different areas of town in order to go to school, but returning home to more underserved areas at night, with regard to the location of behavioral health resources. This pattern suggests that kids from New Orleans East are largely going to school in Uptown and Mid-City. It shows that broadly, there are less clinics close to home for these students, and many close to school.

Similarly, locations of free or Medicaid-accepting clinics are distributed throughout the city. Areas of lower median household income do tend to have a lower density of resources, but the ones that do exist tend to be cost inclusive (Medicaid-accepting or free). However, geographic distribution by itself does not indicate whether all required services are being met; types of services, capacity, and quality are still issues vet to be addressed.

What the Maps Don't Say

As stated in the introduction, there is incomplete information on these maps that could cause confusion if read without context. By plotting all the data points provided by the City of New Orleans (as posted in their Behavioral Health Resource Guide of 2015, and the Real Time Resource Guide), all the representations of clinics seem to be of an equal nature. That is to say, there is no indication of capacity, quality, types of services, qualified professionals, nor mobility. Further, the landscape of behavioral resources is not necessarily descriptive of the processes that care recipients must go through when attempting to engage with the clinics. Overall, the appearance the maps give might be one that overrepresents existing behavioral health resources.

Concerns about the quality of clinics are central to the way that our interviewees look at this issue. The inconsistent quality of care provided across the board is problematic for achieving the goal of student access to behavioral health care. Currently, there is no system to track quality outside of the requirements for Medicaid acceptance. Without a common quality measure across behavioral health providers, the perception by people doing the referrals is one of skepticism towards the entire system. This is a problem that points to many systemic impediments to solving the issue; addressing the problem solely geographically will leave these deeper concerns unresolved.



Meeting with the Behavioral Health Task Force



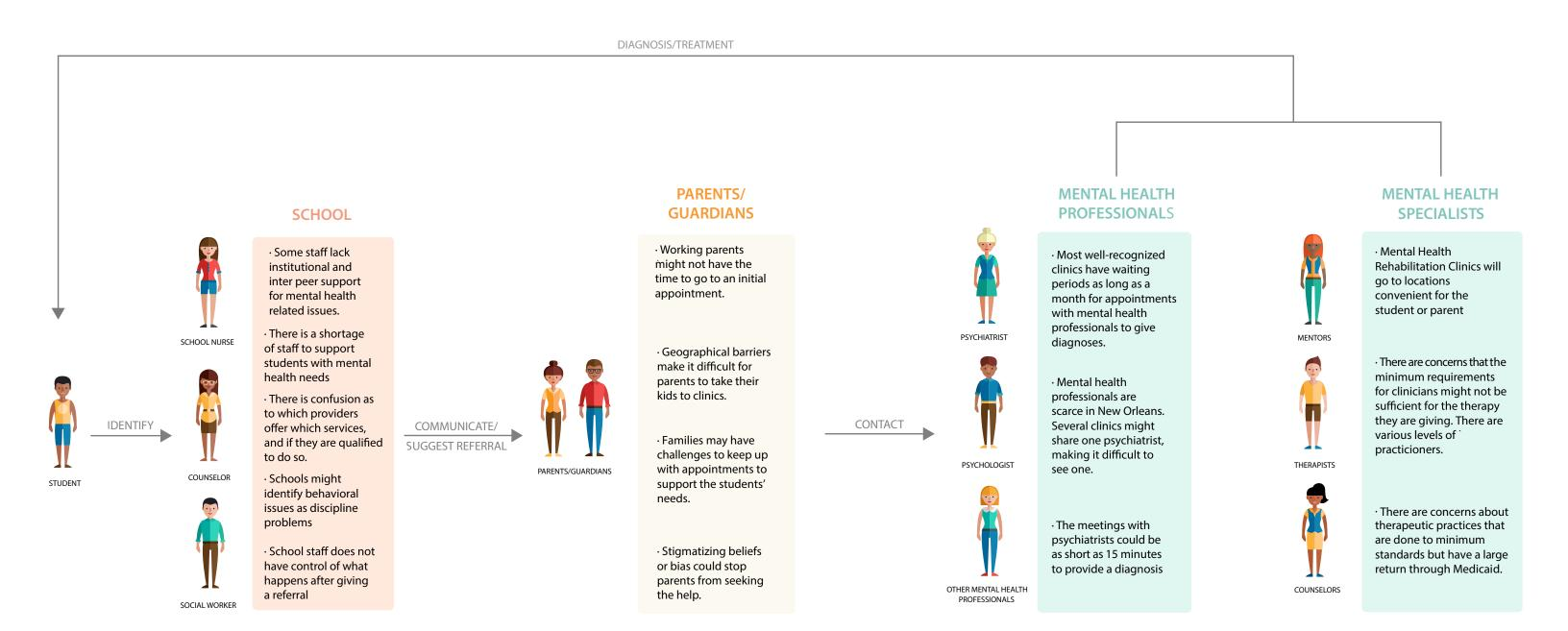
Receiving input from Ron McClain from the Institute of Mental Hygiene



Reviewing mapping & graphics with the advisory team

27

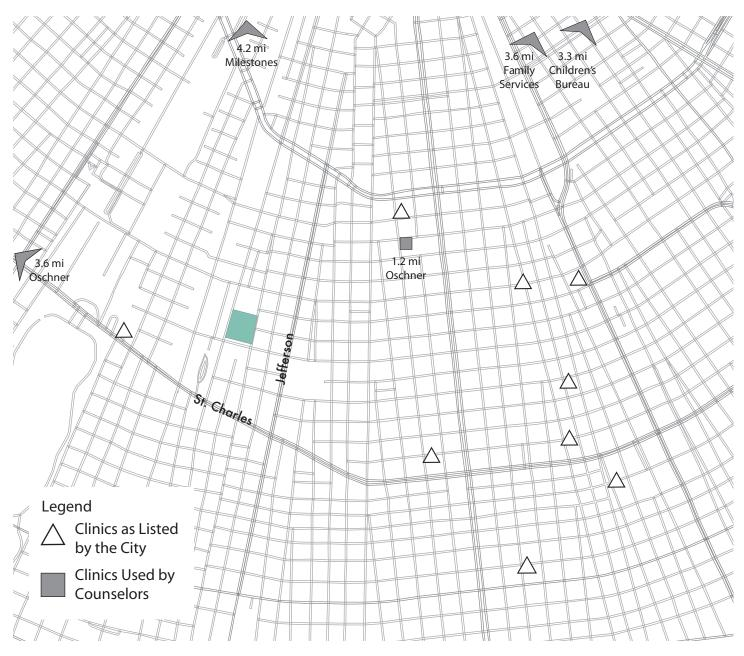
THE PROCESS OF BEING REFERRED



Our interviews revealed a series of concerns about the process that students undergo when going through the referral process. This infographic tries to capture the process and limitations that it presents.

28 Graphic elements from freepik.com

CASE STUDY | Sci High





Name: New Orleans Charter Science and Mathematics High

School

Location: 5625 Loyola Ave, New Orleans, LA 70115

Hours: 7:45 a.m. to 3:10 p.m Student Population: 430 Social Workers on Staff: 1

School Based Health Center: Yes

Challenges

Institutional Support

Currently there is limited institutional support for school counselors and social workers to meet regularly and share information. Some social workers organize informal meetings and gather monthly to share information with each other and get interschool support.

Parental Involvement

Once the parents or guardians are given the referral, neither the social worker nor the school administration have a say as to what happens beyond making suggestions. Social issues may prevent a parent from following up on a referral. Lack of transportation, lack of time, or resources are often prohibitive to continue giving the child care.

Clinic and Mental Health Rehabilitation Centers

There are a lot of concerns about the quality of services. The trusted facilities end up with a long waiting list. Some clinics do not accept Medicaid. Some people in clinics seem unqualified to do counseling work and yet deal with children with traumatic experiences.

Suggestions

Institutional Support

Some institutional support could help the existing group of social workers to engage more schools and become a platform to share information.

Parental Involvement

Ideally there would be a tool that school staff could give away to parents to communicate about the referral process. For example, a packet that can be given to parents or guardians that has everything they need to know about what their options are once a kid is referred to help the process.

Any effort to come up with a solution should involve a community effort. Schools take the necessary steps to connect students to care. Sometimes this might involve going through steps that minimize the variables that guardians face. Including guardians in this process is necessary.

Clinic and Mental Health Rehabilitation Centers

Quality of mental health facilities is very important. More information exchange between the school and health system would help school staff to navigate through the system.

The counselor from Sci High refers students to outside clinics at a rate of about two per month. There are a handful of clinics that they trust from experience, such as Children's Bureau and Milestone (shown in maps). Much more frequently, the social worker refers students to their own school-based health clinic.

Social Worker

31

CASE STUDY | The NET Charter High School





Name: The NET Charter High School Location: 1614 Oretha Castle Haley Blvd

Hours: 8:00 a.m. to 6:30 p.m Student Population: 153 Social Workers on Staff: 1 School Based Health Center: No

Challenges

Parental Involvement

Follow ups are an issue because even if we can work with parents to get their initial appointment, there are many extraneous circumstances that can prevent kids from receiving the continued care that they need.

Clinic and Mental Health Rehabilitation Centers

The quality of clinical care is a large concern for referring kids in our program. Many clinics and MHRs do not provide high quality service.

There are not that many professionals who stay in New Orleans. It seems like it might be a pipeline issue; qualified professionals seem to leave.

Suggestions

Parental Involvement

Many of the prohibitive factors for parents or guardians could be dealt with at the back end, so the parents do not have more barriers once the referrals happen. Removing or facilitating the bureaucratic processes would help.

Clinic and Mental Health Rehabilitation Centers

It would be ideal to train MHR clinics on dealing with schools, while schools could also get trained to deal with MHRs.

There has to be some sort of public accountability for monitoring the quality of clinics.

The NET is an alternative school which uses Restorative Discipline models. There are a two clinics that they trust from experience (shown in map). The NET's Director is skeptical of referring students to a clinic that they do not trust because it could very well be detrimental for the students if they have a bad experience.



33

CONCLUSIONS

Geography

It is only one among the multitude of factors that affect access and availability of behavioral health resources for kids. Its importance is due to the fact that guardians are in charge of following up with a recommendation for their child. Adding distance or difficulty of travel to an already burdensome process only creates barriers that are more difficult to overcome. Solving the geographic problem, however, cannot be done in isolation.

Quality of Care

Quality was consistently mentioned as an issue that is imperative to address to improve access to behavioral resources for the youth population. The lack of trust perceived by school social workers and counselors creates high demand on a few established and recognized Mental Health Rehabilitation Clinics. This can either be a problem of lack of regulation, allowing bad actors to fill a need, or a few bad experiences skewing the perception of the overall system.

Information Distribution

There is no system for distributing institutional knowledge at the scale required by a complex school system. Quality and capacity are kept track of anecdotally and personally. The resources that do exist are not harnessed to spread the information throughout the decentralized system.

Parents and Guardians

As the crucial step between referral and treatment, parents and guardians are one of the largest factors to consider in implementing a solution to the issue. Removing as many barriers that parents and guardians might have in being present for the initial appointment is necessary. Facilitating the process of informing parents and guardians about the steps required once a child is referred to a behavioral health professional is also an item for consideration.

TOSEE

RECOMMENDATIONS

Support Institutional Networks for School Social Workers and Counselors

Ausefultoolinthereferral process is the institutionalized knowledge associated with professional experience. This is lacking due to the decentralized education system, but is being supplemented by an informal network of school social workers. These social workers have a gathering once a month to discuss behavioral health issues and the problems in treating students, a valuable resource that should be shared among all practitioners and could be supported by the school system.

Perform a Study of the Effects of Medicaid Reimbursement

A study that examines the way that Medicaid reimbursement practices affect indices of diagnosis in New Orleans. Several interviewees concluded that the problem lied with the way that clinics get paid after conducting their services, often following the bare minimum requirements needed to qualify as a billable session.

Create a System of Ratings for Services

The inconsistent service provided by a number of clinics create a perception of inadequacy in the entire system. If there is a way to have an authority develop a system that measures and classifies the capacity and quality of clinics, people would be likely to use new clinics more. Questions have been raised about the viability of a user input system of ratings, and what level of expertise should be allowed to rank a clinic, and need further study.

Develop a Tool for Easing Communication with and Education for Guardians

As mentioned previously, guardians have the ultimate say about what to do once a child is referred to a health care provider. This can be problematic if the family dynamic at home is unstable, and schedules are already full. Creating a packet that in simple terms explains what is required of parents, what options are available, and what to look for when evaluating options would make the process more manageable.



Shirley Chen & Javier González (Small Center Fellows)
Alvin David (Recovery School District)
Jody Waters (Project Manager)
Nick Jenisch (Design Lead)
Shoshana Gordon
Sue Mobley
Emilie Welty
Maggie Hansen
Donn Peabody

Special Thanks:

Samantha Francois, Erin Mcburney, Mara Hahn, Amanda Schroeder, Elizabeth Ostberg, Heidi Schmalbach, Chavez Phelps, Jeff Schwartz, Doug Keller, Johanna Gilligan, Eliza Sheffield, and the Behavioral Health Council